Fiscal impact reports (FIRs) are prepared by the Legislative Finance Committee (LFC) for standing finance committees of the Legislature. LFC does not assume responsibility for the accuracy of these reports if they are used for other purposes.

FISCAL IMPACT REPORT

			ANALYST	Liu
SHORT TIT	LE	K-12 Plus Program	NUMBER	130/aHFl#1/aSFC
_			BILL	House Bill
SPONSOR	Garra	tt/Romero, GA/Stewart	ORIGINAL DATE	1/25/23
			LAST UPDATED	3/12/23

ESTIMATED ADDITIONAL OPERATING BUDGET IMPACT* (dollars in thousands)

	FY23	FY24	FY25	3 Year Total Cost	Recurring or Nonrecurring	Fund Affected
K-12 Plus Program		\$55,695.9 - \$129,191.2	\$55,695.9 - \$129,191.2		RACHITINA	General Fund
1,140 Instr. Hours		\$115,658.3	\$115,658.3	\$231,316.6	Recurring	General Fund
Subtotal		\$171,354.2 - \$244,849.5	\$171,354.2 - \$244,849.5	\$342,708.2 - \$489,699.0	Recurring	General Fund
K-5 Plus Schools		(\$119,895.9)	(\$119,895.9)	(\$239,791.8)	Recurring	General Fund
Ext. Learning Time Programs		(\$95,000.0)	(\$95,000.0)	(\$190,000.0)	Recurring	General Fund
3% Bonus for K-5 Plus and ELT		(\$64,027.5)	(\$64,027.5)	(\$128,055.0)	Recurring	General Fund
Subtotal		(\$278,923.4)	(\$278,923.4)	(\$557,846.8)	Recurring	General Fund
Total		(\$107,569.2 - \$34,073.9)	(\$107,569.2 - \$34,073.9)	(\$215,138.4 - \$68,147.8)	Recurring	General Fund

Parentheses () indicate expenditure decreases.

Relates to Senate Bill 137 Conflicts with House Bill 194 Companion to appropriation in the General Appropriation Act

Sources of Information

LFC Files

Legislative Education Study Committee (LESC) Files

Responses Received From

Public Education Department (PED)

SUMMARY

Synopsis of SFC Amendment to House Bill 130

The Senate Finance Committee amendment to House Bill 130 limits the number of professional hours that can be counted as instructional time to 60 hours in elementary school and 30 hours in secondary school.

^{*}Amounts reflect most recent analysis of this legislation.

Synopsis of HFI#1 Amendment to House Bill 130

The House floor amendment to House Bill 130 replaces the K-12 Plus factor of 0.012 program units per student (MEM) per additional day with two K-12 Plus factors as such:

- Tier 1: 0.012 program units per student for each instructional day provided between:
 - o 181 190 instructional days (five-day school week) or
 - 156 165 instructional days (four-day school week)
- Tier 2: 0.016 program units per student for each instructional day provided between:
 - \circ 191 205 instructional days (five-day school week) or
 - 166 175 instructional days (four-day school week)

Synopsis of Original Bill

This bill amends the Public School Code, establishing a K-12 Plus program formula factor, providing additional program units for schools that extend calendars beyond 180 days (155 days for 4-day school weeks), increasing the instructional hour requirement for elementary and secondary schools to 1,140 hours, authorizing up to 60 instructional hours to be used for professional work time, defining instructional hours and professional work hours, and repealing statutes relating to Extended Learning Time (ELT) programs and K-5 Plus schools. The effective date of this bill is July 1, 2023. This bill is endorsed by LESC.

FISCAL IMPLICATIONS

The bill does not contain an appropriation but amends provisions of the Public School Code, changing how the formula-based state equalization guarantee (SEG), the pool of money distributed to schools statewide, is allocated and increasing certain operational costs for school districts and charter schools. With the House floor amendment, the new costs of these changes are expected to range between \$171 million and \$245 million. Under the unamended bill that range was \$169.7 million and \$238.5 million. However, the impact of repealing K-5 Plus and ELT programs would more than likely offset the new costs of the bill, resulting in cost savings, with the floor amendment, ranging between \$34 million and \$108 million. Unamended, the bill would have resulted in slightly higher savings between \$40.4 million and \$109.2 million. The HAFC substitute for House Bill 2 (the General Appropriation Act) as amended by SFC appropriates \$312 million for the provisions of this bill from new appropriations and reprioritized K-5 Plus and ELT program funds to address implementation.

K-12 Plus Programs

The bill creates a new formula factor that provides additional program units to schools that have longer school calendars. The K-12 Plus formula factor would generate 0.012 program units per student for each instructional day over 180 instructional days (five-day school week) or 155 instructional days (four-day school week).

For example, if a school district with a five-day school week serving 100 students provided a calendar of 195 instructional days, the district would generate 18 program units through the K-12 Plus formula as shown below:

U = 0.012 M(D - 180)

U = 0.012(100)[(195)-180]

U = 18 units

Where U is program units, M is membership, and D is the total number of instructional days.

The House floor amendment adds a second, higher K-12 Plus factor of 0.016 for schools with five-day school weeks providing over 190 instructional days or four-day school weeks providing over 165 instructional days. Taking the aforementioned example, the amended formula would generate 20 program units as such:

$$U = M[(D_1)(0.012) + (D_2)(0.016)]$$

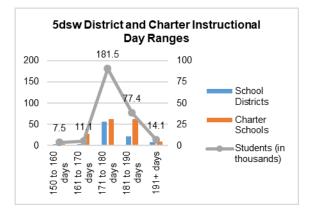
 $U = 100[(10)(0.012) + (5)(0.016)]$
 $U = 20 \text{ units}$

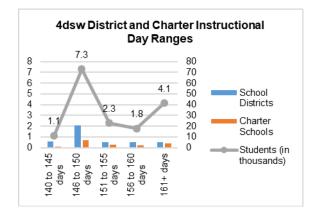
Where U is program units, M is student membership, D_1 is the number of tier 1 instructional days, and D_2 is the number of tier 2 instructional days.

Based on current school calendars and the final FY23 unit value of \$5,522.50, the original K-12 Plus factor would generate 9,790 new program units at a cost of \$54.1 million. The House floor amendment increases this to 10.1 thousand program units at a cost of \$55.7 million. The factor would allocate new units and funding for 90 school districts and charter schools—primarily schools currently providing K-5 Plus or ELT programs. The HAFC substitute for House Bill 2 includes \$50.3 million from the general fund for K-12 Plus programs.

FY23 School Calendars	5-day School Week	4-day School Week
Districts and Charter Schools	130	59
Statewide Avg. Instr. Days	175	150
Average w/K-5 Plus and ELT	179	153
Statewide Instr. Day Range	155-187	143-166
Range w/K-5 Plus and ELT	155-200	143-170
Bill Scenario: 0.012 units per student for each day over	180	155

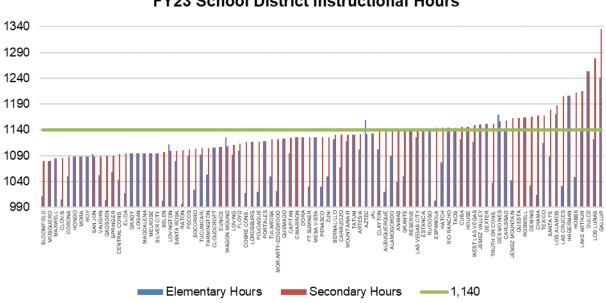
Because the factor is based on the number of instructional days provided, districts and charter schools can gain incremental funding for each day above the aforementioned thresholds. Other provisions of this bill would increase instructional hour requirements, so districts and charter schools may extend calendars in FY24 to meet the new hour minimum. Assuming all districts and charter schools add one week of instruction, the total estimated cost of K-12 Plus program units would be \$122.9 million, or a \$68.8 million increase. The House floor amendment increases this cost to \$129.2 million. The HAFC substitute for House Bill 2 includes \$60 million from the public education reform fund to account for this potential additional growth. Underfunding expansion of new program units would shift more SEG dollars to districts or charter schools with more student enrollment and longer school calendars (see Attachment: Estimated Fiscal Impact by District and Charter).





1,140 Instructional Hours

The bill raises instructional hour requirements to 1,140 hours, up 150 hours for elementary schools (currently 990 hours) and 60 hours for secondary schools (currently 1,080 hours). Of the 189 districts and charter schools, 41 entities already meet the 1,140-hour requirement for elementary schools and 69 entities meet the requirement for secondary schools. These districts and charter schools would receive additional SEG distributions without any additional operating costs.



FY23 School District Instructional Hours

For the remaining districts and charter schools needing to add more instructional time to meet the 1,140-hour requirement, the estimated fiscal impact of increasing each district and charter's individual SEG distribution would be approximately \$115.7 million. The HAFC Substitute for House Bill 2 includes \$202 million to account for this fiscal impact, higher than the estimated cost to address variation between schools calendars and instructional time. Overfunding the SEG base appropriation will drive up the unit value, increasing costs for each K-12 Plus program unit.

FY23 School Calendars	Elementary Hours	Secondary Hours
Statutory Requirement	990	1,080
Statewide Average	1,076	1,155
Average w/K-5 Plus and ELT	1,098	1,172
Statewide Range	990-1,365	1,080-1,411
Range w/K-5 Plus and ELT	990-1,425	1,080-1,488
Bill Scenario	1,140	1,140

Notably, approximately \$23.1 million of the funding allocated by the K-12 Plus formula factor can be attributable to meeting the new 1,140 hour requirement at districts and charter schools with longer school calendars but shorter school days (i.e. schools with more than 180 days but less than 1,140 instructional hours). Funding for both the K-12 Plus formula factor and 1,140 instructional hour requirement would help current K-5 Plus and ELT schools generate additional funding to maintain extended calendars and meet new hourly requirements.

Provisions of this bill would allow schools to use up to 60 instructional hours for professional

work, such as home visiting, parent-teacher conferences, educator training, professional development, mentorship, coaching, and collaboration. Current law authorizes between 12 hours and 33 hours of home visiting or parent-teacher conferences to count toward instructional time, depending on the grade level. Statewide, schools are already providing an average of 45 hours of non-instructional time on top of the current instructional hour requirements. Allowing 60 instructional hours to count as professional work time might lead to a net reduction of instructional time in some districts or charter schools, resulting in additional state appropriations for the status quo or even less learning time. PED notes the unweighted average amount of professional development time in teacher contracts for FY23 is 76 hours, more than the amount of time required by this bill. The department suggests excluding professional work time from instructional time, so the bill would require increasing the minimum number of instructional hours for secondary students. The SFC amendment reduces this allowance of professional time to 30 instructional hours for secondary schools but maintains the allowance of 60 hours for elementary school.

Repeal of K-5 Plus Schools and ELT Programs

The bill repeals K-5 Plus schools and ELT programs from statute, effectively removing 15 thousand program units from the current funding formula. Language in the General Appropriation Act of 2022 earmarked \$279 million of SEG dollars for K-5 Plus, ELT, and a 3 percent bonus salary for personnel at participating schools. Repealing these programs would effectively make the \$279 million appropriation void. The LESC FY24 budget recommendation reprioritizes the \$279 million earmark to cover costs of the K-12 Plus program and 1,140 instructional hour requirement.

Repealing K-5 Plus and ELT will reduce program units and effectively increase the unit value but will require another formula factor to ensure participating schools have adequate allocations to maintain existing schedules. The K-12 Plus factor contemplated in this bill is important not only to incentivize districts to implement an evidence-based strategy but also to preserve funding for districts already doing some form of extended learning. Absent a factor like K-12 Plus, a repeal of existing K-5 Plus and ELT programs would take funding away from current K-5 Plus or ELT districts (e.g. Las Cruces, Rio Rancho, Grants, etc.) and give it to nonparticipants (e.g., Santa Fe, Los Alamos, Farmington, etc.).

Simply increasing SEG funding without a factor to address the repeal of K-5 Plus and ELT will overfund most (and underfund some) districts for compliance with the 1,140-hour requirement at the expense of current K-5 Plus and ELT schools.

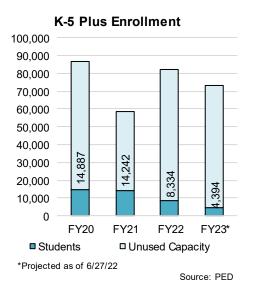
SIGNIFICANT ISSUES

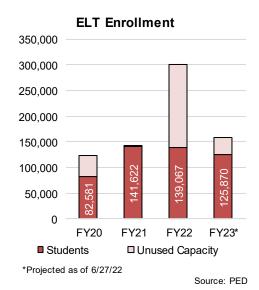
In 2008, the Legislature commissioned the American Institutes for Research (AIR) to study and determine the cost of a sufficient education for all public schools in New Mexico. Findings suggested at the time state support for public schools should increase by \$335.8 million to extend the school year, add afterschool hours, provide summer programs, reduce class sizes, and hire appropriate school personnel. The most expensive component of AIR's cost proposal was extending the school year to include 185 instructional days for students and four planning days for teachers (about 1,512 hours).

In 2009, the Legislature appropriated \$14 million to the state equalization guarantee (SEG) distribution for schools to add one additional instructional day. However, a 2018 LFC evaluation found school calendars shrunk by about 3 days between FY09 and FY18. Despite funding to expand the school year, schools shortened calendars by moving from five-day school week to four-day school week schedules or by decreasing total days while adding minutes to each day.

In 2018, the 1st Judicial District Court ruled in the *Martinez-Yazzie* lawsuit that New Mexico's education system was not constitutionally sufficient nor uniform for all students. The court found evidence-based interventions that added instructional time—like prekindergarten, K-3 Plus extended school year, summer school, afterschool, and extended learning time programs—could help students close achievement gaps. However, the state had not provided sufficient funding to cover programming for all students needing intervention, and administrative hurdles and timing of funds limited some participation in the interventions.

In response to the court's findings, the Legislature significantly increased at-risk funding, educator pay, and early childhood programming in FY20. Additionally, the state expanded its existing instructional time intervention, K-3 Plus (now K-5 Plus), which allowed elementary schools to add 25 days, and created a new Extended Learning Time (ELT) program, which allowed any school to add 10 days, afterschool programming, and 80 hours of professional development. Despite these investments, participation in K-5 Plus and ELT continues to fall short of appropriation levels.



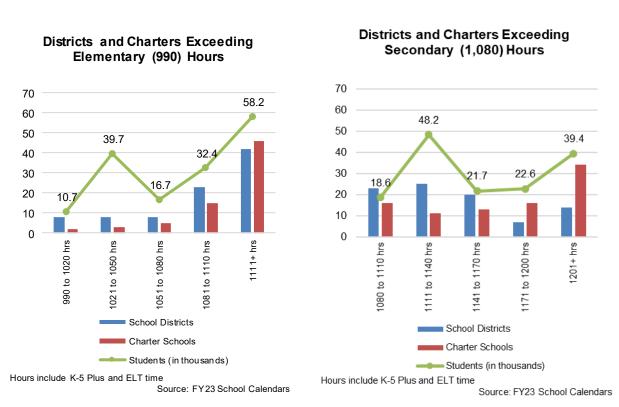


Since FY21, participation in K-5 Plus and ELT programs has decreased, and schools have forgone nearly \$400 million of available state funding for these interventions. School closures during the Covid-19 pandemic reduced instructional time for all students and further exacerbated existing achievement gaps for at-risk student groups. Despite this lost instructional time, attempts to require statewide participation failed, and schools continued to opt out of both programs.

The General Appropriation Act of 2022 provided \$279 million in recurring SEG appropriations for K-5 Plus and ELT, including additional salary incentives for participating schools. Unused funding will revert at the end of the fiscal year to the public education reform fund, and projected FY23 general fund reversions are currently over \$176 million based on anticipated enrollments for both programs.

School officials and community stakeholder groups continue to advocate for increased flexibility in program designs and local decision-making on providing additional time. Concerns about educator burnout during the pandemic, disruptions to summer plans, worries about "more of the same," and pushback against state directives have slowed implementation for K-5 Plus and ELT. While most stakeholder groups agree more instructional opportunities can benefit students, many note the quality of instruction and how time is used is also important.

Implementation continues to be the primary issue for extended learning time in New Mexico. Current statute still contains loopholes, given the existing mixture of hourly requirements for instruction, days for K-5 Plus and ELT programs, and choice in weekly schedules. For example, Central Consolidated Schools switched from a five-day school week to a four-day school week and added K-5 Plus days to keep the same schedule with more funding. Elementary schools adding hours through additional days can still reduce instructional hours (given only a 990 hour minimum) to offer early release days every week.



Districts often cite the need for flexibility in the form of adding instructional hours to each school day (rather than adding days), sometimes with very small increments. For example, 10 days, or 60 hours, could be allocated in 20 minute daily increments within a 180-day calendar. Converting 25 days would yield about 50 minutes each day. However, extending the day may result in some exceptionally long school days. Districts have not only extended the school day to make up the time for shortening the year, but have added even more time per day to boost instructional time by 11 percent in elementary school and 5 percent in secondary school. Stubbornly low student test scores for the last decade indicate this approach has not been constitutionally sufficient, and longer school days may have diminishing returns, particularly for very young students, because a child's ability to retain information for long sustained periods of time wanes during a day.

Current school-directed program hourly minimum requirements for elementary are 990 hours and 1,080 hours for secondary schools. For FY23, districts plan to provide an average of 1,098 hours for elementary instruction and 1,172 hours for secondary instruction (including K-5 Plus and ELT time). Both averages exceed the statutory minimums for elementary and secondary instructional hours. Although the vast majority of New Mexico school districts exceeded minimum instructional hours, few districts provided a traditional 180-day school calendar. For FY23, only 21 out of 89 districts and 48 out of 100 charter schools are providing 180 days or more of instruction.

PERFORMANCE IMPLICATIONS

Preliminary LFC analysis of interim iStation assessment data suggests K-5 Plus had a positive impact on student learning outcomes during the pandemic. Adjusted mean iStation growth between FY22 beginning-of-year (BOY) and middle-of-year (MOY) assessments showed students in schools with K-5 Plus experienced greater growth, compared with students who did not attend these schools. This result was statistically significant, even after controlling for student demographics. In contrast, students in ELT programs did not show greater growth between FY22 BOY and MOY assessments when compared with students who did not participate. Both of these analyses should be interpreted with caution: End-of-year (EOY) data was not included in the analysis and other factors during the pandemic may have affected results.

Even before the pandemic, LFC studies found large learning gaps existed among New Mexico's most at-risk students. K-3 Plus was scientifically shown to improve student performance relative to peers when programs were executed correctly. Numerous LFC evaluations and early childhood reports showed students who participated in K-3 Plus and prekindergarten were more likely to perform on grade level, and the benefits of K-3 Plus were even more pronounced for low-income students and Native American students. These findings were similar to the 2015 Utah State University independent scientific evaluation of the K-3 Plus program. The evaluation assessed students over four years and found students enrolled in K-3 Plus the summer prior to kindergarten were more ready for school and outperformed their peers.

A 2022 LESC analysis of New Mexico statewide assessments found the more time students spent in school, the more likely they were to score higher on standardized tests. Even when controlling for the impact of economic poverty, districts and charter schools with more instructional hours were more likely to see higher academic outcomes. The analysis further noted academic benefits of more instructional hours were more pronounced for middle school students, and the report recommended the Legislature consider increasing the minimum statutory instructional hours and providing ample time for professional work time to improve instructional quality.

ADMINISTRATIVE IMPLICATIONS

PED notes the development of budgets and school calendars are currently compiled by separate bureaus and collected on differing timelines. The department will need to repurpose existing staff from K-5 Plus and ELT programs and coordinate collection of calendar data along with budget submissions to accurately authorize program units for schools before the beginning of the year. School districts and charter schools that do not currently provide 1,140 hours of instruction will need to redesign class schedules and school calendars to comply with provisions of this bill.

CONFLICT, COMPANIONSHIP, RELATIONSHIP

This bill conflicts with House Bill 194, which establishes a similar two-tiered K-12 Plus formula factor with a lower weight of 0.016 and higher weight of 0.024. Additionally, House Bill 194 does not allow schools to count any professional work hours as part of the instructional hour requirement.

The bill relates to Senate Bill 137, which requires 30-minutes for recess in some grade levels.

The House Floor amendment to House Bill 130 aligns the bill to contingency language in the HAFC Substitute for House Bill 2 requiring the establishment of two K-12 Plus factors, increasing instructional hours to 1,140 hours, and repealing K-5 Plus and ELT programs.

TECHNICAL ISSUES

Although the bill removes many references to K-5 Plus and ELT programs, several references to K-5 Plus and ELT programs still remain in statute, including:

- Section 22-8-6 NMSA 1978: Requiring educational plans to include information on K-5 Plus and ELT programs, including number of instructional days by school site, instructional hours each day, and frequency of early-release days;
- Section 22-8-23.12 NMSA 1978: Allowing a school district or charter school to generate K-5 Plus and ELT program units for the first year of programming;
- Section 22-10A-7 NMSA 1978: Providing additional salary for level 1 teachers beyond the minimum salary for participating in K-5 Plus or ELT programs;
- Section 22-10A-10 NMSA 1978: Providing additional salary for level 2 teachers beyond the minimum salary for participating in K-5 Plus or ELT programs; and
- Section 22-10A-11 NMSA 1978: Providing additional salary for level 3 teachers beyond the minimum salary for participating in K-5 Plus or ELT programs.

Provisions of the bill allow schools with a 5-day school week to begin generating K-12 Plus units after 180 instructional days—the equivalent of 36 weeks. However, schools with a 4-day school week would begin generating K-12 Plus units after 155 instructional days—the equivalent of 38 weeks and 3 days. The House Floor amendment also provides a higher requirement for schools with a 4-day school week, requiring 166 days (41 weeks and 1 day) for the higher K-12 Plus factor, compared to 190 days (38 weeks) for schools with a 5-day school week.

OTHER SUBSTANTIVE ISSUES

In response to Covid-19, Congress appropriated three rounds of emergency relief aid to schools, colleges, and other educational entities. New Mexico schools will receive \$1.5 billion from this aid, including \$979 million from the third and largest round—the American Rescue Plan Act (ARPA). Schools must reserve 20 percent of ARPA funds for evidence-based extended day, comprehensive afterschool, summer enrichment, or extended school year interventions to address learning loss for at-risk students.

Voters recently passed a constitutional amendment to increase annual distributions from the land grant permanent fund by 1.25 percent, about \$211.5 million, for the following purposes:

• 40 percent, or \$84.6 million, to enhance instruction for at-risk students, extend the school

year, and increase teacher compensation; and

• 60 percent, or \$126.9 million, for the provision of early childhood education.

Attachments

- 1. District and Charter Days and Hours
- 2. Estimated Fiscal Impact by District and Charter

SL/rl/ne/mg/rl/ne/hg

District/Charter	Week Type	ELEM Instr. Days	SEC Instr. Days	Avg. ELEM Hours	Avg. SEC Hours	Non-Instr. Days	Est. Non- Instr. Hours	ELEM mins/day Needed for 1,140 hrs	SEC mins/day Needed for 1,140 hrs
ALAMOGORDO	5-Day	179	179	1,090	1,137	5	31	16.9	1.0
ALBUQUERQUE	5-Day	178	178	1,019	1,137	6	36	40.6	1.1
ACE LEADERSHIP HIGH SCHOOL	5-Day	190	190	-	1,080	25	142		18.9
ABQ CHARTER ACADEMY	4-Day	150	150	-	1,200	20	160		-
THE ALB TALENT DEVELOPMENT CHARTER	4-Day	164	164	-	1,091	16	103		17.9
ALICE KING COMMUNITY SCHOOL	4-Day	160	166	1,043	1,107	21	138	36.2	11.9
CHRISTINE DUNCAN HERITAGE ACADEMY	4-Day	175	175	1,150	1,163	10	66	-	-
CIEN AGUAS INTERNATIONAL	5-Day	180	180	1,098	1,098	15	92	14.0	14.0
CORAL COMMUNITY CHARTER	5-Day	192	167	1,086	-	7	40	16.9	
CORRALES INTERNATIONAL	5-Day	187	187	1,023	1,082	15	83	37.5	18.6
COTTONWOOD CLASSICAL PREP	5-Day	191	191	1,173	1,173	9	52	-	-
DIGITAL ARTS AND TECHNOLOGY ACADEMY	5-Day	176	176	-	1,115	11	70		8.5
EAST MOUNTAIN HIGH SCHOOL	5-Day	190	190	-	1,122	3	18		5.7
EL CAMINO REAL ACADEMY	5-Day	191	191	1,195	1,267	3	19	-	-
GILBERT L SENA CHARTER HS	5-Day	190	190	-	1,080	6	34		18.9
GORDON BERNELL CHARTER	4-Day	170	170	-	1,120	12	79		7.1
HEALTH LEADERSHIP HIGH SCHOOL	5-Day	177	177	-	1,086	24	147		18.3
INTERNATIONAL SCHOOL AT MESA DEL SOL	5-Day	183	183	981	1,153	10	58	52.2	-
LA ACADEMIA DE ESPERANZA	5-Day	180	180	-	1,120	6	37		6.6
LOS PUENTES CHARTER	5-Day	180	180	-	1,080	4	24		20.0
MARK ARMIJO ACADEMY	5-Day	178	178	-	1,157	7	46		-
MONTESSORI OF THE RIO GRANDE	5-Day	182	182	1,032	-	5	28	35.6	
MOUNTAIN MAHOGANY COMMUNITY SCHOOL	5-Day	187	187	1,057	1,195	10	60	26.7	-
NATIVE AMERICAN COMMUNITY ACADEMY	5-Day	190	190	1,260	1,260	5	33	-	-
NEW AMERICA SCHOOL	4-Day	158	158	-	1,125	10	71		5.7
NEW MEXICO INTERNATIONAL SCHOOL	5-Day	166	169	1,039	1,084	17	105	36.6	19.9
PUBLIC ACADEMY FOR PERFORMING ARTS	5-Day	168	168	1,232	1,232	11	81	-	-
ROBERT F. KENNEDY CHARTER	5-Day	190	190	1,170	1,170	10	62	-	-
SIEMBRA LEADERSHIP HIGH SCHOOL	5-Day	179	179	-	1,099	12	74		13.7
SOUTH VALLEY ACADEMY	5-Day	174	174	1,102	1,102	12	76	13.1	13.1
TECHNOLOGY LEADERSHIP HIGH SCHOOL	5-Day	177	177	-	1,086	25	153	_	18.3
VOZ COLLEGIATE PREPARATORY CHARTER SCHOOL	5-Day	189	189	1,345	-	15	107	-	
WILLIAM W & JOSEPHINE DORN CHARTER	5-Day	169	169	1,099	_	15	98	14.6	
ANIMAS	4-Day	150	150	1,038	1,138	5	36	40.8	0.8
ARTESIA	5-Day	178	178	1,101	1,131	4	25	13.0	2.9
AZTEC	5-Day	180	180	1,159	1,132	5	32	-	2.6
MOSAIC ACADEMY CHARTER	5-Day	180	180	1,170	1,170	5	33	_	-
BELEN	5-Day	171	171	1,003	1,097	21	126	48.2	15.1
BERNALILLO	5-Day	187	187	1,122	1,130	5	30	5.7	3.2

District/Charter	Week Type	ELEM Instr. Days	SEC Instr. Days	Avg. ELEM Hours	Avg. SEC Hours	Non-Instr. Days	Est. Non- Instr. Hours	ELEM mins/day Needed for 1,140 hrs	SEC mins/day Needed for 1,140 hrs
BLOOMFIELD	5-Day	176	176	1,011	1,080	9	53	43.9	20.5
CAPITAN	4-Day	145	145	1,094	1,124	9	69	19.0	6.6
CARLSBAD	5-Day	178	178	1,139	1,158	8	49	0.4	-
JEFFERSON MONTESSORI ACADEMY	5-Day	189	189	1,261	1,313	5	34	-	-
CARRIZOZO	4-Day	144	149	1,067	1,130	8	60	30.4	4.0
CENTRAL CONS.	5-Day	190	190	1,044	1,093	5	28	30.4	14.8
DREAM DINE	5-Day	204	204	1,162	-	9	54	-	
CHAMA	4-Day	170	160	1,014	1,168	10	66	44.5	-
CIMARRON	4-Day	150	150	1,125	1,125	10	75	6.0	6.0
MORENO VALLEY HIGH	4-Day	150	150	-	1,125	16	120		6.0
CLAYTON	5-Day	170	170	1,102	1,136	10	66	13.3	1.3
CLOUDCROFT	4-Day	149	149	1,105	1,105	5	37	14.1	14.1
CLOVIS	5-Day	170	170	1,005	1,085	13	80	47.6	19.3
COBRE CONS.	4-Day	164	164	1,017	1,117	11	72	45.0	8.4
CORONA	4-Day	150	150	1,050	1,088	6	43	36.0	20.8
CUBA	5-Day	198	183	1,122	1,145	10	60	5.5	-
DEMING	5-Day	185	185	1,033	1,165	7	42	34.8	-
DEMING CESAR CHAVEZ	4-Day	154	154	-	1,092	8	57		18.7
DES MOINES	5-Day	175	175	1,169	1,157	6	40	-	-
DEXTER	5-Day	177	177	1,151	1,151	5	33	-	-
DORA	4-Day	150	150	1,125	1,125	8	60	6.0	6.0
DULCE	5-Day	183	183	1,254	1,254	10	69	-	-
ELIDA	4-Day	151	151	1,017	1,095	6	42	48.7	17.9
ESPANOLA	5-Day	179	179	1,002	1,144	5	30	46.3	-
ESTANCIA	5-Day	178	178	1,142	1,142	5	32	-	-
EUNICE	5-Day	176	176	1,107	1,107	8	50	11.3	11.3
FARMINGTON	5-Day	175	175	1,053	1,105	10	62	29.8	12.1
FLOYD	4-Day	150	150	1,100	1,113	8	59	16.0	10.8
FT SUMNER	4-Day	150	150	1,030	1,125	14	101	44.2	6.0
GADSDEN	5-Day	180	180	1,004	1,089	10	58	45.3	17.0
GALLUP	5-Day	181	181	1,242	1,336	2	14	-	-
GRADY	4-Day	146	146	1,095	1,095	8	60	18.5	18.5
GRANTS	5-Day	200	185	1,050	1,138	9	51	27.0	0.6
HAGERMAN	5-Day	180	180	1,206	1,206	4	27	-	-
HATCH	5-Day	186	186	1,077	1,144	7	42	20.2	-
HOBBS	5-Day	177	177	1,048	1,213	14	86	31.1	-
HONDO	4-Day	145	145	1,088	1,088	4	30	21.5	21.5
HOUSE	4-Day	146	146	1,146	1,146	4	31	-	-
JAL	4-Day	150	150	1,133	1,133	10	76	2.8	2.8

District/Charter	Week Type	instr. Days	SEC Instr. Days	Avg. ELEM Hours	Hours	Non-Instr. Days	Est. Non- Instr. Hours	1,140 hrs	SEC mins/day Needed for 1,140 hrs
JEMEZ MOUNTAIN	4-Day	170	161	1,042	1,163	19	127	34.4	-
JEMEZ VALLEY	4-Day	160	160	1,150	1,150	10	72	-	-
SAN DIEGO RIVERSIDE CHARTER	5-Day	181	181	1,089	1,089	19	112	17.0	17.0
LAKE ARTHUR	5-Day	190	190	1,139	1,215	2	12	0.4	-
LAS CRUCES	5-Day	184	184	1,032	1,205	6	36	35.4	-
LAS VEGAS CITY	5-Day	180	180	1,125	1,140	3	19	5.0	-
LOGAN	4-Day	146	146	1,095	1,095	5	38	18.5	18.5
LORDSBURG	4-Day	150	150	1,117	1,117	12	89	9.2	9.2
LOS ALAMOS	5-Day	180	180	1,170	1,188	8	52	-	-
LOS LUNAS	5-Day	194	194	1,122	1,278	4	25	5.6	-
LOVING	4-Day	150	150	1,092	1,110	11	81	19.1	12.0
LOVINGTON	5-Day	189	189	1,112	1,099	4	23	8.9	12.9
MAGDALENA	4-Day	146	146	1,095	1,095	4	30	18.5	18.5
MAXWELL	4-Day	143	143	1,084	1,084	7	53	23.5	23.5
MELROSE	4-Day	151	151	1,095	1,095	9	65	17.9	17.9
MESA VISTA	4-Day	150	150	1,125	1,125	10	75	6.0	6.0
MORA	4-Day	170	158	1,088	1,088	10	66	18.4	19.7
MORIARTY-EDGEWOOD	5-Day	184	184	1,021	1,122	6	35	38.8	5.9
MOSQUERO	4-Day	144	144	1,080	1,080	6	45	25.0	25.0
MOUNTAINAIR	4-Day	152	152	1,119	1,130	6	44	8.5	3.9
PECOS	5-Day	180	180	1,090	1,102	11	64	16.8	12.7
PENASCO	4-Day	160	160	1,030	1,125	9	61	41.4	5.6
POJOAQUE	5-Day	175	172	1,020	1,117	8	49	41.3	8.0
PORTALES	5-Day	178	178	1,118	1,118	5	31	7.4	7.4
QUEMADO	4-Day	150	150	1,123	1,123	12	90	6.8	6.8
QUESTA	4-Day	150	150	990	1,163	8	57	60.0	-
RATON	5-Day	181	181	996	1,101	7	41	47.7	12.9
RESERVE	4-Day	151	151	1,138	1,138	3	23	0.8	0.8
RIO RANCHO	5-Day	186	186	1,144	1,144	4	25	-	-
ROSWELL	5-Day	189	189	1,164	1,164	6	37	-	-
SIDNEY GUTIERREZ MIDDLE	5-Day	188	188	1,148	1,148	2	12	-	-
ROY	4-Day	145	145	1,088	1,088	4	30	21.5	21.5
RUIDOSO	5-Day	188	188	1,142	1,142	4	24	-	-
SAN JON	4-Day	147	147	1,093	1,088	4	30	19.2	21.2
SANTA FE	5-Day	174	174	1,088	1,179	6	39	17.9	-
ACADEMY FOR TECHNOLOGY & CLASSICS	5-Day	180	180	-	1,105	10	61		11.7
SANTA ROSA	4-Day	158	158	1,079	1,100	10	69	23.0	15.2
SILVER CITY	5-Day	177	177	1,095	1,095	6	37	15.3	15.3
SOCORRO	4-Day	175	165	1,024	1,103	4	25	39.8	13.5

District/Charter	Week Type	ELEM Instr. Days	SEC Instr. Days	Avg. ELEM Hours	Avg. SEC Hours	Non-Instr. Days	Est. Non- Instr. Hours	ELEM mins/day Needed for 1,140 hrs	SEC mins/day Needed for 1,140 hrs
COTTONWOOD VALLEY CHARTER	5-Day	181	181	1,112	1,112	8	49	9.3	9.3
SPRINGER	4-Day	145	145	1,059	1,090	10	74	33.5	20.7
TAOS	5-Day	176	176	1,140	1,144	6	39	0.2	_
ANANSI CHARTER SCHOOL	5-Day	182	182	1,058	1,094	13	77	27.0	15.2
TAOS MUNICIPAL CHARTER	5-Day	182	182	1,055	1,118	9	54	28.0	7.3
TATUM	4-Day	160	160	1,131	1,131	5	35	3.4	3.4
TEXICO	4-Day	152	152	1,114	1,168	4	30	10.2	-
TRUTH OR CONS.	5-Day	172	172	1,037	1,152	6	38	35.9	-
TUCUMCARI	4-Day	150	150	1,092	1,105	5	37	19.2	14.2
TULAROSA	5-Day	175	175	1,050	1,122	8	50	30.9	6.3
VAUGHN	4-Day	160	160	1,052	1,088	10	67	32.9	19.5
WAGON MOUND	4-Day	150	150	1,125	1,108	6	45	6.0	12.8
WEST LAS VEGAS	5-Day	180	180	1,116	1,149	5	31	7.9	-
RIO GALLINAS SCHOOL	5-Day	175	175	1,173	1,173	10	67	-	-
ZUNI	5-Day	190	190	1,050	1,125	5	29	28.5	4.7
21st CENTURY PUBLIC ACADEMY	5-Day	167	167	1,119	1,119	9	60	7.5	7.5
ACES TECHNICAL CHARTER SCHOOL	5-Day	190	190	1,143	1,143	12	72	-	-
ALBUQUERQUE INSTITUTE OF MATH & SCIENCE	5-Day	182	182	1,365	1,365	9	68	-	-
ALBUQUERQUE BILINGUAL ACADEMY	5-Day	190	190	1,215	1,215	8	51	-	-
ALBUQUERQUE COLLEGIATE CHARTER SCHOOL	5-Day	180	180	1,184	-	17	112	-	
ABQ SCHOOL OF EXCELLENCE	5-Day	182	182	1,103	1,191	5	32	12.1	-
ABQ SIGN LANGUAGE ACADEMY	5-Day	201	201	1,138	1,138	11	62	0.6	0.6
ALDO LEOPOLD CHARTER	5-Day	182	182	1,147	1,130	10	63	-	3.4
ALMA D'ARTE CHARTER	5-Day	194	194	-	1,168	2	12		-
ALTURA PREPARATORY SCHOOL	5-Day	174	174	1,072	-	12	74	23.4	
AMY BIEHL CHARTER HIGH SCHOOL	5-Day	183	183	-	1,096	20	120		14.4
CESAR CHAVEZ COMMUNITY SCHOOL	5-Day	190	190	-	1,080	11	63		18.9
DEAP	5-Day	170	170	1,200	1,200	36	254	-	-
ESTANCIA VALLEY CLASSICAL ACADEMY	5-Day	175	175	1,138	1,181	8	53	0.7	-
EXPLORE ACADEMY	5-Day	182	185	1,066	1,138	6	36	24.4	0.6
EXPLORE ACADEMY - LAS CRUCES	5-Day	181	181	1,112	1,112	9	55	9.3	9.3
HORIZON ACADEMY WEST	4-Day	150	150	1,000	-	5	33	56.0	
HOZHO ACADEMY	5-Day	190	190	1,155	1,155	10	61	-	-
J PAUL TAYLOR ACADEMY	5-Day	180	180	1,215	1,215	6	41	-	-
LA ACADEMIA DOLORES HUERTA	5-Day	181.5	181.5	1,115	1,115	13	77	8.3	8.3
LA TIERRA MONTESSORI SCHOOL	5-Day	185	185	1,123	1,123	10	61	5.5	5.5
LAS MONTANAS CHARTER	4-Day	158	158	-	1,163	13	96		-
MCCURDY CHARTER SCHOOL	5-Day	173	173	1,081	1,211	10	66	20.5	-
MIDDLE COLLEGE HIGH SCHOOL	5-Day	171	171	-	1,179	22	152		-

District/Charter	Week Type	ELEM Instr. Days	SEC Instr. Days	Avg. ELEM Hours	Avg. SEC Hours	Non-Instr. Days	Est. Non- Instr. Hours	ELEM mins/day Needed for 1,140 hrs	SEC mins/day Needed for 1,140 hrs
MISSION ACHIEVEMENT AND SUCCESS	5-Day	182	182	1,365	1,365	15	113	-	-
MONTE DEL SOL CHARTER	5-Day	173	173	-	1,099	9	57		14.2
MONTESSORI ELEMENTARY SCHOOL	5-Day	190	190	1,001	1,080	4	22	43.7	18.9
NEW AMERICA SCHOOL - LAS CRUCES	4-Day	158	158	-	1,125	15	107		5.7
NEW MEXICO ACADEMY FOR THE MEDIA ARTS	5-Day	173	173	1,093	1,093	12	76	16.3	16.3
NEW MEXICO CONNECTIONS ACADEMY	5-Day	180	180	1,080	1,080	15	90	20.0	20.0
NM SCHOOL FOR THE ARTS	5-Day	183	183	-	1,238	7	47		-
NORTH VALLEY ACADEMY	5-Day	187	187	1,073	1,112	4	23	21.6	9.0
PECOS CYBER ACADEMY	5-Day	180	180	1,260	1,260	15	105	-	-
RAICES DEL SABER XINACHTLI COMMUNITY	5-Day	185	185	1,306	-	8	56	-	
RED RIVER VALLEY CHARTER SCHOOL	4-Day	160	160	1,046	1,117	8	54	35.3	8.6
RIO GRANDE ACADEMY OF FINE ARTS	5-Day	205	205	1,050	-	12	61	26.3	
ROOTS & WINGS COMMUNITY	4-Day	167	167	1,124	1,173	20	138	5.6	-
SANDOVAL ACADEMY OF BILINGUAL EDUCATION	5-Day	188	188	1,202	1,202	9	58	-	-
SCHOOL OF DREAMS ACADEMY	5-Day	186	186	1,155	1,232	6	39	-	-
SIX DIRECTIONS INDIGENOUS SCHOOL	5-Day	155	155	1,085	1,085	35	245	21.3	21.3
SOLARE COLLEGIATE CHARTER SCHOOL	5-Day	188	188	1,350	1,350	18	129	-	-
SOUTH VALLEY PREP	5-Day	185	185	1,170	1,170	1	6	-	-
SW AERONAUTICS MATHEMATICS AND SCIENCE	5-Day	156	156	1,107	1,104	29	206	12.7	13.8
SOUTHWEST PREPARATORY LEARNING CENTER	5-Day	170	170	1,020	1,105	14	88	42.4	12.4
SOUTHWEST SECONDARY LEARNING CENTER	5-Day	174	174	-	1,148	11	73		-
TAOS ACADEMY	4-Day	161	161	1,107	1,107	15	103	12.3	12.3
TAOS INTEGRATED SCHOOL OF ARTS	4-Day	166	166	1,030	1,095	38	243	39.8	16.3
TAOS INTERNATIONAL SCHOOL	5-Day	181	181	1,118	1,118	8	49	7.3	7.3
THE ASK ACADEMY	4-Day	153	153	1,122	1,122	24	172	7.1	7.1
THE GREAT ACADEMY	5-Day	180	180	1,080	1,080	10	60	20.0	20.0
THE MASTERS PROGRAM	5-Day	171	171	-	1,197	7	49		-
THRIVE COMMUNITY SCHOOL	5-Day	175	175	1,138		10	65	0.7	
TIERRA ADENTRO	5-Day	190	190	1,260	1,260	2	13	-	-
TIERRA ENCANTADA CHARTER SCHOOL	4-Day	160	160	-	1,188	13	97		-
TURQUOISE TRAIL CHARTER SCHOOL	5-Day	190	190	1,056	1,104	10	57	26.4	11.4
VISTA GRANDE HIGH SCHOOL	5-Day	185	185	-	1,117	12	72		7.5
WALATOWA CHARTER HIGH	5-Day	192	192	-	1,411	3	22		_

Note: Red highlights are districts and charters exceeding 1,140 hours

DISTRICT/CHARTER	FY23 BASE PROGRAM COST	FY23 TOTAL PROGRAM COST (with K-5 Plus/ELT)	HB130 K-12 Plus (0.012 units/MEM/day)	HB130a K-12 Plus (0.012-0.016 units/MEM/day)	FY24 Increase
ALAMOGORDO	\$ 49,872,397	\$ 49,872,397	\$ 52,792,970	\$ 52,767,986	5.8%
ACE LEADERSHIP HIGH SCHOOL	\$ 2,550,813	\$ 2,721,068	\$ 2,840,405	\$ 2,839,060	4.3%
ABQ CHARTER ACADEMY	\$ 4,080,499	\$ 4,080,499	\$ 4,319,456	\$ 4,317,412	5.8%
THE ALB TALENT DEVELOPMENT CHARTER	\$ 1,106,891	\$ 1,194,639	\$ 1,240,884	\$ 1,250,540	4.7%
ALICE KING COMMUNITY SCHOOL	\$ 4,595,900	\$ 4,939,920	\$ 5,063,348	\$ 5,077,769	2.8%
CHRISTINE DUNCAN HERITAGE ACADEMY	\$ 3,785,926	\$ 4,681,961	\$ 4,520,020	\$ 4,611,452	-1.5%
CIEN AGUAS INTERNATIONAL	\$ 4,511,863	\$ 4,511,863	\$ 4,776,082	\$ 4,773,821	5.8%
CORAL COMMUNITY CHARTER	\$ 1,882,824	\$ 2,238,568	\$ 2,156,356	\$ 2,164,401	-3.3%
CORRALES INTERNATIONAL	\$ 2,604,128	\$ 2,791,894	\$ 2,868,107	\$ 2,866,750	2.7%
COTTONWOOD CLASSICAL PREP	\$ 6,838,544	\$ 7,425,768	\$ 7,792,291	\$ 7,797,381	5.0%
DIGITAL ARTS AND TECHNOLOGY ACADEMY	\$ 3,437,176	\$ 3,437,176	\$ 3,638,460	\$ 3,636,738	5.8%
EAST MOUNTAIN HIGH SCHOOL	\$ 3,739,636	\$ 4,029,189	\$ 4,210,326	\$ 4,208,334	4.4%
EL CAMINO REAL ACADEMY	\$ 3,595,710	\$ 3,848,929	\$ 4,040,488	\$ 4,045,670	5.1%
GILBERT L SENA CHARTER HS	\$ 1,991,624	\$ 2,104,705	\$ 2,194,808	\$ 2,193,769	4.2%
GORDON BERNELL CHARTER	\$ 2,234,866	\$ 2,379,586	\$ 2,542,308	\$ 2,580,323	8.4%
HEALTH LEADERSHIP HIGH SCHOOL	\$ 2,854,636	\$ 3,054,393	\$ 3,021,806	\$ 3,020,376	-1.1%
INTERNATIONAL SCHOOL AT MESA DEL SOL	\$ 3,181,855	\$ 3,422,653	\$ 3,430,816	\$ 3,429,192	0.2%
LA ACADEMIA DE ESPERANZA	\$ 2,554,448	\$ 2,554,448	\$ 2,704,039	\$ 2,702,759	5.8%
LOS PUENTES CHARTER	\$ 1,958,456	\$ 1,958,456	\$ 2,073,145	\$ 2,072,163	5.8%
MARK ARMIJO ACADEMY	\$ 2,492,237	\$ 2,492,237	\$ 2,638,185	\$ 2,636,936	5.8%
MONTESSORI OF THE RIO GRANDE	\$ 2,336,809	\$ 2,509,863	\$ 2,503,290	\$ 2,502,106	-0.3%
MOUNTAIN MAHOGANY COMMUNITY SCHOOL	\$ 2,274,734	\$ 2,437,306	\$ 2,504,156	\$ 2,502,971	2.7%
NATIVE AMERICAN COMMUNITY ACADEMY	\$ 5,037,397	\$ 5,419,550	\$ 5,662,328	\$ 5,659,648	4.4%
NEW AMERICA SCHOOL	\$ 2,200,302	\$ 2,356,352	\$ 2,368,621	\$ 2,367,500	0.5%
NEW MEXICO INTERNATIONAL SCHOOL	\$ 3,971,938	\$ 3,971,938	\$ 4,204,539	\$ 4,202,549	5.8%
PUBLIC ACADEMY FOR PERFORMING ARTS	\$ 3,891,199	\$ 3,891,199	\$ 4,119,071	\$ 4,117,122	5.8%
ROBERT F. KENNEDY CHARTER	\$ 4,229,342	\$ 4,516,877	\$ 4,715,553	\$ 4,713,321	4.3%
SIEMBRA LEADERSHIP HIGH SCHOOL	\$ 2,872,896	\$ 3,067,307	\$ 3,041,136	\$ 3,039,697	-0.9%
SOUTH VALLEY ACADEMY	\$ 6,353,336	\$ 6,353,336	\$ 6,725,393	\$ 6,722,211	5.8%
TECHNOLOGY LEADERSHIP HIGH SCHOOL	\$ 3,157,527	\$ 3,395,162	\$ 3,342,435	\$ 3,340,853	-1.6%
VOZ COLLEGIATE PREPARATORY CHARTER SCHOOL	\$ 1,164,485	\$ 1,246,740	\$ 1,257,606	\$ 1,257,011	0.8%
WILLIAM W & JOSEPHINE DORN CHARTER	\$ 623,057	\$ 623,057	\$ 659,543	\$ 659,231	5.8%
ALBUQUERQUE	\$ 782,233,680	\$ 786,901,163	\$ 831,228,498	\$ 830,835,126	5.6%
ANIMAS	\$ 2,694,341	\$ 2,694,341	\$ 2,852,124	\$ 2,850,774	5.8%
ARTESIA	\$ 35,859,095	\$ 35,859,095	\$ 37,959,034	\$ 37,941,070	5.8%
MOSAIC ACADEMY CHARTER	\$ 1,794,187	\$ 1,794,187	\$ 1,899,253	\$ 1,898,354	5.8%
AZTEC	\$ 24,492,935	\$ 24,492,935		\$ 25,914,991	5.8%
BELEN	\$ 37,195,105			\$ 39,354,653	-1.6%
BERNALILLO	\$ 31,900,877				2.8%
BLOOMFIELD	\$ 26,941,434			\$ 28,505,649	5.8%
CAPITAN	\$ 6,132,176	, ,			5.8%
CARLSBAD	\$ 63,362,873			\$ 67,041,721	5.8%
JEFFERSON MONTESSORI ACADEMY	\$ 2,376,541	\$ 2,562,048	\$ 2,661,222	\$ 2,659,962	3.8%
CARRIZOZO	\$ 2,867,353				5.8%
CENTRAL CONS.	\$ 54,113,354	\$ 58,050,250	\$ 60,647,073	\$ 60,618,372	4.4%
DREAM DINE	\$ 536,365			\$ 660,735	1.2%
CHAMA	\$ 5,827,470		\$ 6,412,635		-0.5%
CIMARRON	\$ 4,813,975	\$ 4,813,975	\$ 5,095,885	\$ 5,093,474	5.8%
MORENO VALLEY HIGH	\$ 1,089,699	\$ 1,089,699	\$ 1,153,513		5.8%
CLAYTON	\$ 5,536,009	\$ 5,536,009			5.8%
CLOUDCROFT	\$ 5,709,899	\$ 5,709,899	\$ 6,044,276		5.8%
CLOVIS	\$ 74,866,658	\$ 74,866,658			5.8%
COBRE CONS.	\$ 13,629,884	\$ 14,481,441			4.2%
CORONA	\$ 2,079,695			\$ 2,200,442	5.8%
CUBA	\$ 10,114,673		\$ 11,109,876	\$ 11,152,234	0.4%
DEMING	\$ 53,602,358		\$ 58,465,476	\$ 58,437,808	1.5%
DEMING CESAR CHAVEZ	\$ 1,922,240	\$ 2,049,582	\$ 2,034,808	\$ 2,033,845	-0.8%
	1,322,240	2,040,002	Ψ 2,004,000	Ψ 2,000,040	-0.070
DES MOINES	\$ 2,049,644	\$ 2,049,644	\$ 2,169,670	\$ 2,168,643	5.8%

DISTRICT/CHARTER	FY23 BASE PROGRAM COST	FY23 TOTAL PROGRAM COST (with K-5 Plus/ELT)	HB130 K-12 Plus (0.012 units/MEM/day)	HB130a K-12 Plus (0.012-0.016 units/MEM/day)	FY24 Increase
DORA	\$ 3,170,533	\$ 3,170,533	\$ 3,356,202	\$ 3,354,614	5.8%
DULCE	\$ 7,816,706	\$ 8,292,244	\$ 8,387,407	\$ 8,383,438	1.1%
ELIDA	\$ 2,873,921	\$ 2,873,921	\$ 3,042,221	\$ 3,040,781	5.8%
ESPANOLA	\$ 33,342,351	\$ 33,342,351	\$ 35,294,907	\$ 35,278,204	5.8%
ESTANCIA	\$ 8,459,070	\$ 8,459,070	\$ 8,954,441	\$ 8,950,203	5.8%
EUNICE	\$ 7,690,136	\$ 7,690,136	\$ 8,140,478	\$ 8,136,625	5.8%
FARMINGTON	\$ 104,419,442	\$ 104,419,442	\$ 110,534,341	\$ 110,482,031	5.8%
FLOYD	\$ 3,315,233	\$ 3,315,233	\$ 3,509,378	\$ 3,507,717	5.8%
FT SUMNER	\$ 3,815,246	\$ 3,815,246	\$ 4,038,672	\$ 4,036,761	5.8%
GADSDEN	\$ 133,807,603	\$ 143,619,491	\$ 141,643,501	\$ 141,576,469	-1.4%
GALLUP	\$ 129,430,002	\$ 129,430,002	\$ 137,823,093	\$ 137,757,869	6.4%
GRADY	\$ 2,641,461	\$ 2,641,461	\$ 2,796,149	\$ 2,794,826	5.8%
GRANTS	\$ 34,062,799	\$ 38,859,718	\$ 38,539,513	\$ 38,835,540	-0.1%
HAGERMAN	\$ 5,483,751	\$ 5,483,751	\$ 5,804,884	\$ 5,802,137	5.8%
HATCH	\$ 14,375,461	\$ 15,343,225	\$ 15,699,222	\$ 15,691,793	2.3%
HOBBS	\$ 99,795,362	\$ 99,795,362	\$ 105,639,471	\$ 105,589,478	5.8%
HONDO	\$ 2,987,807	\$ 2,987,807	\$ 3,162,773	\$ 3,161,276	5.8%
HOUSE	\$ 1,874,255	\$ 1,874,255	\$ 1,984,013	\$ 1,983,074	5.8%
JAL	\$ 6,279,454	\$ 6,279,454	\$ 6,647,182	\$ 6,644,036	5.8%
JEMEZ MOUNTAIN	\$ 3,329,645	\$ 3,588,807	\$ 3,651,653	\$ 3,659,937	2.0%
SAN DIEGO RIVERSIDE CHARTER	\$ 857,124	\$ 995,335	\$ 909,202	\$ 908,772	-8.7%
JEMEZ VALLEY	\$ 4,692,991	\$ 4,957,325	\$ 5,069,773	\$ 5,067,373	2.2%
LAKE ARTHUR	\$ 2,679,972	\$ 2,801,435	\$ 2,919,311	\$ 2,917,930	4.2%
LAS CRUCES	\$ 238,224,615	\$ 256,642,920	\$ 258,576,162	\$ 258,453,793	0.7%
LAS VEGAS CITY	\$ 13,452,358	\$ 250,042,920 \$ 13,452,358	\$ 238,576,162	\$ 14,233,402	5.8%
LOGAN	\$ 13,432,338	\$ 13,432,338 \$ 3,917,053	\$ 4,146,439	\$ 4,144,477	5.8%
LOGALAMOS	\$ 6,026,859	\$ 6,026,859	\$ 6,379,797	\$ 6,376,778	5.8%
LOS ALAMOS	\$ 35,841,914	\$ 35,841,914	\$ 37,940,849	\$ 37,922,894	5.8%
LOVING	\$ 78,377,639	\$ 84,627,957	\$ 90,676,513	\$ 91,367,445	8.0%
LOVING	\$ 7,582,960	\$ 7,582,960	\$ 8,027,025	\$ 8,023,227	5.8%
LOVINGTON	\$ 37,352,489	\$ 40,063,992	\$ 41,657,743	\$ 41,638,028	3.9%
MAGDALENA	\$ 4,709,557	\$ 4,709,557	\$ 4,985,353	\$ 4,982,993	5.8%
MAXWELL	\$ 2,478,539	\$ 2,478,539	\$ 2,623,684	\$ 2,622,443	5.8%
MELROSE	\$ 3,564,689	\$ 3,564,689	\$ 3,773,438	\$ 3,771,652	5.8%
MESA VISTA	\$ 3,905,230	\$ 3,905,230	\$ 4,133,924	\$ 4,131,967	5.8%
MORA	\$ 5,779,098	\$ 6,429,759	\$ 6,377,183	\$ 6,393,728	-0.6%
MORIARTY-EDGEWOOD	\$ 22,893,553	\$ 24,650,084	\$ 24,847,840	\$ 24,836,081	0.8%
MOSQUERO	\$ 2,156,787	\$ 2,156,787			5.8%
MOUNTAINAIR	\$ 3,757,668	\$ 3,757,668	\$ 3,977,720	\$ 3,975,838	5.8%
PECOS	\$ 6,601,440	\$ 7,012,938	\$ 6,988,024	\$ 6,984,717	-0.4%
PENASCO	\$ 4,735,623	\$ 5,013,364	\$ 5,121,309	\$ 5,118,885	2.1%
POJOAQUE	\$ 16,601,949	\$ 16,601,949	\$ 17,574,174	\$ 17,565,857	5.8%
PORTALES	\$ 27,903,200	\$ 27,903,200	\$ 29,537,236	\$ 29,523,258	5.8%
QUEMADO	\$ 2,894,428	\$ 2,894,428	\$ 3,063,928	\$ 3,062,478	5.8%
QUESTA	\$ 4,531,829	\$ 4,531,829	\$ 4,797,218	\$ 4,794,947	5.8%
RATON	\$ 9,056,704	\$ 9,056,704	\$ 9,642,604	\$ 9,638,041	6.4%
RESERVE	\$ 2,464,797	\$ 2,464,797	\$ 2,609,138	\$ 2,607,903	5.8%
RIO RANCHO	\$ 171,998,112	\$ 185,267,860	\$ 189,041,405	\$ 188,951,943	2.0%
ROSWELL	\$ 91,055,885	\$ 98,276,850	\$ 102,143,679	\$ 102,095,340	3.9%
SIDNEY GUTIERREZ MIDDLE	\$ 1,854,261	\$ 2,006,984	\$ 2,071,142	\$ 2,070,162	3.1%
ROY	\$ 1,856,300	\$ 1,856,300	\$ 1,965,004	\$ 1,964,074	5.8%
RUIDOSO	\$ 18,088,818	\$ 19,480,841	\$ 20,120,821	\$ 20,111,299	3.2%
SAN JON	\$ 2,247,387	\$ 2,247,387	\$ 2,378,996		5.8%
SANTA FE	\$ 114,758,322	\$ 114,758,322	\$ 121,478,675	\$ 121,421,186	5.8%
ACADEMY FOR TECHNOLOGY & CLASSICS	\$ 3,765,190	\$ 4,072,620	\$ 3,985,683	\$ 3,983,797	-2.2%
SANTA ROSA	\$ 8,061,120	\$ 8,565,022	\$ 8,655,017	\$ 8,650,922	1.0%
SILVER CITY	\$ 25,869,265				5.8%
SOCORRO	\$ 14,973,972		\$ 17,072,975		5.1%
COTTONWOOD VALLEY CHARTER	\$ 1,747,216				-1.2%
TITLE OF THE TELL	1,171,210	1,002,000	- 1,001,000	- 1,000,420	1.2/0

DISTRICT/CHARTER	FY23 BASE PROGRAM COST	FY23 TOTAL PROGRAM COST (with K-5 Plus/ELT)	HB130 K-12 Plus (0.012 units/MEM/day)	HB130a K-12 Plus (0.012-0.016 units/MEM/day)	FY24 Increase
SPRINGER	\$ 2,471,245	\$ 2,471,245	\$ 2,615,964	\$ 2,614,726	5.8%
TAOS	\$ 21,262,311	\$ 21,262,311	\$ 22,507,451	\$ 22,496,800	5.8%
ANANSI CHARTER SCHOOL	\$ 2,122,572	\$ 2,280,132	\$ 2,273,876	\$ 2,272,800	-0.3%
TAOS MUNICIPAL CHARTER	\$ 2,253,083	\$ 2,423,335	\$ 2,414,384	\$ 2,413,242	-0.4%
TATUM	\$ 4,588,181	\$ 4,854,705	\$ 4,961,594	\$ 4,959,246	2.2%
TEXICO	\$ 6,895,654	\$ 6,895,654	\$ 7,299,467	\$ 7,296,012	5.8%
TRUTH OR CONS.	\$ 13,661,221	\$ 13,661,221	\$ 14,461,235	\$ 14,454,391	5.8%
TUCUMCARI	\$ 10,178,988	\$ 10,178,988	\$ 10,775,079	\$ 10,769,980	5.8%
TULAROSA	\$ 11,284,353	\$ 11,284,353	\$ 11,945,175	\$ 11,939,522	5.8%
VAUGHN	\$ 1,949,527	\$ 2,018,630		\$ 2.081.488	3.1%
WAGON MOUND	\$ 2,053,596	\$ 2,053,596		\$ 2,172,828	5.8%
WEST LAS VEGAS	\$ 15,796,341	\$ 15,796,341	\$ 16,721,389	\$ 16,713,476	5.8%
RIO GALLINAS SCHOOL	\$ 1,128,030	\$ 1,128,030		\$ 1,193,523	5.8%
ZUNI	\$ 13,708,437	\$ 14,641,246	, . ,	\$ 15,281,214	4.4%
21st CENTURY PUBLIC ACADEMY	\$ 3,508,893	7. 7. 1		\$ 3,712,620	5.8%
				-, ,	
ACES TECHNICAL CHARTER SCHOOL	, , , , , ,	\$ 2,937,054		\$ 2,951,565	0.5%
ALBUQUERQUE INSTITUTE OF MATH & SCIENCE	\$ 3,767,153	\$ 3,767,153		\$ 4,033,904	7.1%
ALBUQUERQUE BILINGUAL ACADEMY	\$ 4,024,785	\$ 4,313,800	, , , , , ,	\$ 4,503,117	4.4%
ALBUQUERQUE COLLEGIATE CHARTER SCHOOL	\$ 2,084,939	\$ 2,225,589	\$ 2,207,035	\$ 2,205,990	-0.9%
ABQ SCHOOL OF EXCELLENCE	\$ 7,843,590	\$ 8,497,425		\$ 8,415,260	-1.0%
ABQ SIGN LANGUAGE ACADEMY	\$ 3,016,190	\$ 3,144,390	\$ 3,363,675	\$ 3,391,900	7.9%
ALDO LEOPOLD CHARTER	\$ 2,088,989	\$ 2,226,419	\$ 2,233,822	\$ 2,232,765	0.3%
ALMA D'ARTE CHARTER	\$ 1,579,115	\$ 1,680,101	\$ 1,785,977	\$ 1,796,020	6.9%
ALTURA PREPARATORY SCHOOL	\$ 2,104,976	\$ 2,104,976	\$ 2,228,246	\$ 2,227,191	5.8%
AMY BIEHL CHARTER HIGH SCHOOL	\$ 2,939,834	\$ 3,134,926	\$ 3,160,081	\$ 3,158,586	0.8%
CESAR CHAVEZ COMMUNITY SCHOOL	\$ 2,375,833	\$ 2,536,742	\$ 2,648,253	\$ 2,647,000	4.3%
DEAP	\$ 560,589	\$ 600,402	\$ 593,415	\$ 593,134	-1.2%
ESTANCIA VALLEY CLASSICAL ACADEMY	\$ 5,470,898	\$ 5,470,898	\$ 5,791,278	\$ 5,788,538	5.8%
EXPLORE ACADEMY	\$ 13,363,655	\$ 14,217,611	\$ 14,424,490	\$ 14,417,664	1.4%
EXPLORE ACADEMY - LAS CRUCES	\$ 2,537,218	\$ 2,674,235	\$ 2,691,858	\$ 2,690,584	0.6%
HORIZON ACADEMY WEST	\$ 3,592,309	\$ 3,592,309	\$ 3,802,678	\$ 3,800,878	5.8%
HOZHO ACADEMY	\$ 5,063,659	\$ 6,362,969	\$ 5,701,553	\$ 5,698,855	-10.4%
J PAUL TAYLOR ACADEMY	\$ 1,807,438	\$ 1,961,663	\$ 1,913,283	\$ 1,912,378	-2.5%
LA ACADEMIA DOLORES HUERTA	\$ 878,487	\$ 936,079	\$ 936,994	\$ 936,551	0.1%
LA TIERRA MONTESSORI SCHOOL	\$ 814,842	\$ 879,610		\$ 890,527	1.2%
LAS MONTANAS CHARTER	\$ 1,918,555	\$ 2,058,718		\$ 2,065,762	0.3%
MCCURDY CHARTER SCHOOL	\$ 4,926,449	\$ 4,926,449		\$ 5,212,478	5.8%
MIDDLE COLLEGE HIGH SCHOOL		\$ 1,683,927		\$ 1,662,943	-1.2%
MISSION ACHIEVEMENT AND SUCCESS	\$ 19,290,730	,,,,,,,,,,,,,,,,,,,,,,,,,,,,,,,,,,,,,,,		, , , , , ,	7.2%
	\$ 3,608,335				
MONTE DEL SOL CHARTER				\$ 3,817,834	5.8%
MONTESSORI ELEMENTARY SCHOOL		\$ 4,089,213		\$ 4,275,939	4.6%
NEW AMERICA SCHOOL - LAS CRUCES		\$ 1,688,013		\$ 1,686,711	-0.1%
NEW MEXICO ACADEMY FOR THE MEDIA ARTS	\$ 2,223,130	\$ 2,223,130		\$ 2,352,205	5.8%
NEW MEXICO CONNECTIONS ACADEMY	\$ 12,802,309	\$ 12,802,309		\$ 13,545,610	5.8%
NM SCHOOL FOR THE ARTS	\$ 3,169,012			\$ 3,417,162	7.8%
NORTH VALLEY ACADEMY	\$ 3,867,755	\$ 4,177,148		\$ 4,283,679	2.6%
PECOS CYBER ACADEMY	\$ 18,071,958			\$ 19,121,213	5.8%
RAICES DEL SABER XINACHTLI COMMUNITY	\$ 935,280	\$ 1,005,052	\$ 1,019,998	\$ 1,019,515	1.4%
RED RIVER VALLEY CHARTER SCHOOL	\$ 1,042,276	\$ 1,099,706	\$ 1,125,470	\$ 1,124,937	2.3%
RIO GRANDE ACADEMY OF FINE ARTS	\$ 1,557,317	\$ 1,980,471	\$ 1,953,178	\$ 2,013,157	1.7%
ROOTS & WINGS COMMUNITY	\$ 799,508	\$ 845,095	\$ 888,289	\$ 891,109	5.4%
SANDOVAL ACADEMY OF BILINGUAL EDUCATION	\$ 2,289,381	\$ 2,462,426	\$ 2,542,822	\$ 2,541,618	3.2%
SCHOOL OF DREAMS ACADEMY	\$ 5,764,599	\$ 6,163,673	\$ 6,309,488	\$ 6,306,502	2.3%
SIX DIRECTIONS INDIGENOUS SCHOOL	\$ 798,516	\$ 798,516	\$ 845,275	\$ 844,875	5.8%
SOLARE COLLEGIATE CHARTER SCHOOL	\$ 3,303,623	\$ 3,542,855	\$ 3,659,665	\$ 3,657,933	3.2%
SOUTH VALLEY PREP	\$ 1,794,519	\$ 1,935,006		\$ 1,959,959	1.3%
SW AERONAUTICS MATHEMATICS AND SCIENCE	\$ 3,096,662	\$ 3,096,662		\$ 3,276,454	5.8%
SOUTHWEST PREPARATORY LEARNING CENTER	\$ 1,825,655			\$ 1,931,652	5.8%
SOUTHWEST SECONDARY LEARNING CENTER	\$ 1,524,671	\$ 1,642,003			-1.8%
SSSTITULOT SESSIONEM LEARNING SENTER	1,024,071	1,042,003	ų 1,010,930	1,010,194	-1.070

DISTRICT/CHARTER	FY	23 BASE PROGRAM COST	DGRAM FY23 TOTAL PROGRAM HB130 K-12 Plu COST (with K-5 Plus/ELT) (0.012 units/MEM/		HB130 K-12 Plus 012 units/MEM/day)	HB130a K-12 Plus (0.012-0.016 units/MEM/day)		FY24 Increase	
TAOS ACADEMY	\$	3,284,806	\$	3,504,791	\$	3,586,015	\$	3,589,693	2.4%
TAOS INTEGRATED SCHOOL OF ARTS	\$	2,016,900	\$	2,500,255	\$	2,286,582	\$	2,293,874	-8.3%
TAOS INTERNATIONAL SCHOOL	\$	1,986,446	\$	2,420,051	\$	2,115,030	\$	2,114,029	-12.6%
THE ASK ACADEMY	\$	5,203,803	\$	5,203,803	\$	5,508,542	\$	5,505,935	5.8%
THE GREAT ACADEMY	\$	1,222,091	\$	1,222,091	\$	1,293,658	\$	1,293,045	5.8%
THE MASTERS PROGRAM	\$	2,651,180	\$	2,651,180	\$	2,806,436	\$	2,805,108	5.8%
THRIVE COMMUNITY SCHOOL	\$	1,006,561	\$	1,006,561	\$	1,065,507	\$	1,065,002	5.8%
TIERRA ADENTRO	\$	2,618,371	\$	2,807,609	\$	2,932,346	\$	2,930,958	4.4%
TIERRA ENCANTADA CHARTER SCHOOL	\$	3,006,537	\$	3,233,486	\$	3,280,406	\$	3,278,854	1.4%
TURQUOISE TRAIL CHARTER SCHOOL	\$	6,475,960	\$	7,006,475	\$	7,325,348	\$	7,321,882	4.5%
VISTA GRANDE HIGH SCHOOL	\$	1,349,081	\$	1,425,276	\$	1,457,166	\$	1,456,476	2.2%
WALATOWA CHARTER HIGH	\$	731,764	\$	769,758	\$	807,853	\$	809,316	5.1%
STATEWIDE	\$	3,344,264,023	\$	3,453,160,871	\$	3,596,597,525	\$	3,596,597,525	4.2%
Increase from FY23 Program Cost	\$	-	\$	108,896,848	\$	252,333,503	\$	252,333,503	

Note: Yellow highlights are current ELT and K-5 Plus programs. Scenarios assume full appropriations are allocated from all sources.